

Rochester Regional Health Physical
Therapy & Rehabilitation
2022 Neuro Rehabilitation
Program Outcomes

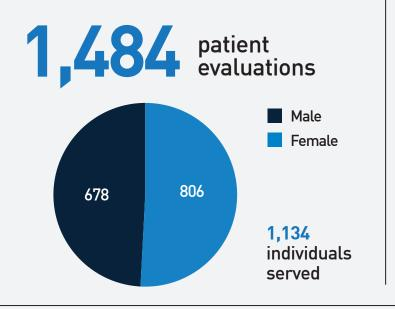


THEFT

Neuroscience Institute

2022 Total Persons Served: Physical Therapy & Rehabilitation

OUR ANNUAL SNAPSHOT



DIAGNOSIS DATA

Brain Injury - 91 Cognitive Deficits - 37 Concussion - 358 Dysphagia - 38 Gait/Balance - 163 Limb Loss - 6 Multiple Sclerosis - 7 Parkinson's Disease - 76 Spinal Cord Injury - 60 Stroke - 326 Vertigo - 199 Voice - 18 Other - 105

AVERAGE # OF VISITS



QUALITY & SATISFACTION

97% of patients were very satisfied/ satisfied with the quality of care.

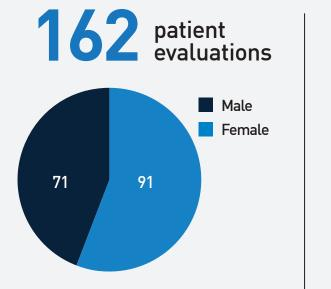
87%

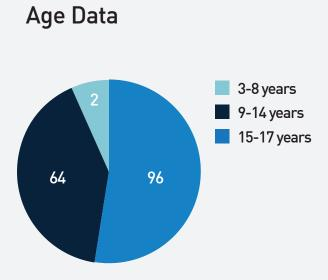
of patients maintained or improved function after discharge.

90% of patients are likely to recommend to friends and family.

2022 Pediatric Persons Served: Physical Therapy & Rehabilitation

OUR ANNUAL SNAPSHOT





Diagnosis Data

Brain Injury - 7 Concussion - 143 Gait/Balance - 3 Vestibular - 3 Other - 6

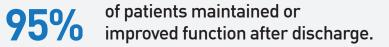
AVERAGE # OF VISITS



QUALITY & SATISFACTION

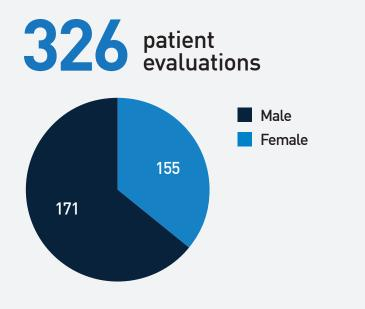
94%

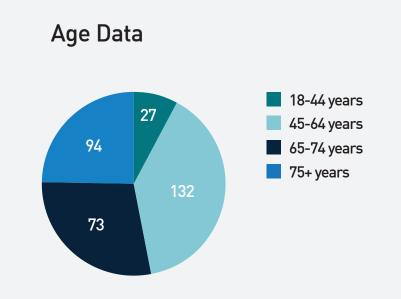
of patients were very satisfied/ satisfied with the quality of care.



2022 Stroke Persons Served: Physical Therapy & Rehabilitation

OUR ANNUAL SNAPSHOT





AVERAGE # OF VISITS



QUALITY & SATISFACTION

100%

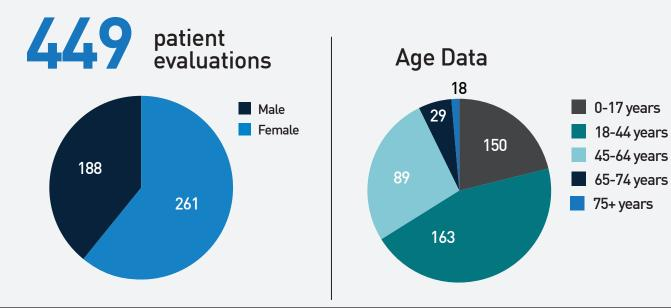
of patients were very satisfied/ satisfied with the quality of care.

81% of patients maintained or improved function after discharge.

90% of patients are likely to recommend to friends and family.

2022 Brain Injury/Concussion: Physical Therapy & Rehabilitation

OUR ANNUAL SNAPSHOT



QUALITY & SATISFACTION

88%

83%

93% of patients were very satisfied/satisfied with the quality of care.

of patients maintained or improved function after discharge.

of patients are likely to recommend to friends and family.

AVERAGE # OF VISITS

